

BACHELOR OF SCIENCE [B.Sc. (Fashion Design)] COURSE STRUCTURE

INVERTIS UNIVERSITY

INVERTIS VILLAGE, DELHI LUCKNOW HIGHWAY NH-24, BAREILLY, UTTAR PRADESH PIN - 243 123, INDIA |

B.Sc. Fashion Design Vision and Mission

VISION

To sculpt young minds with design thinking, instill passion and flare for designing and help aspiring students to become successful designers, entrepreneurs, and industry ready professionals.

MISSION

The mission of Fashion, Design and Arts department is to provide education with innovative curriculum, up-to-date technology, pedagogy, industry & foreign collaborations, while pioneering in experimenting and nurturing creativity by incorporating both classic and innovative design concepts.



PROGRAM OUTCOMES (POs):

		Program Outcomes
	Fashion Design knowledge	Apply the knowledge of Pattern making, Fabric science, designing fundamentals, and an Design specialization to the solution of complex Design problems.
3	Problem analysis	Identify, formulate, review research, and analyze complex Design problems reaching substantiated conclusions using first principles of, natural. Sciences, and manmade sciences.
PO3	Design / development of solutions	Design solutions for complex design problems and design system components or processes that meet the specified needs with appropriate consideration for the public health and safety, and the cultural, societal, and environmental considerations.
PO4	Conduct investigations of complex problems	Use research-based knowledge and research methods including design process, analysis and interpretation of design elements, and synthesis of the information to provide valuable product.
PO5	Modern tool usage	Create, select, and apply appropriate techniques, resources, and modern machineries and digital software including prediction and modeling to complex Designing activities with an understanding of the limitations.
PO6	The Designer and society	Understand the impact of the professional designing solutions in societal and environmental contexts, and demonstrate the knowledge of, and need for sustainable development.
PO7	Environment and sustainability	Apply ethical principles and commit to professional ethics and responsibilities and norms of the Designing practice.
PO8	Ethics	Function effectively as an individual, and as a member or Leader in diverse teams, and in multidisciplinary settings.
PO9	Individual and teamwork	Demonstrate knowledge and understanding of the designing and management principles and apply these to One's own work, as a member and leader in a team, to manage projects and in multidisciplinary environments.



STUDY AND EVALUATION SCHEME

Bachelor of Science [B.Sc. (Fashion Design)] (Effective from Session 2020-2021)

YEAR I, SEMESTER I

COURSE	COURSE COURSE CATEGORY		F	HOUF	RS		UATION HEME	SUBJECT TOTAL	CREDIT
CODE	IIILE	CATEGORY	L	T	P	CA	EE	IOIAL	
BFD101	History of Fashion-I	CC	4	0	0	30	70	100	4
BFD102	Fashion Studies	CC	4	0	0	30	70	100	4
BFD151	Basic Drawing & Sketching								
BFD 152	2D and 3D sketching	GE	0	0	4	15	35	50	2
BFD153	Flat Pattern Making-I	CC	0	0	4	15	35	50	2
BFD154	Garment Construction-I	CC	0	0	4	15	35	50	2
BFD155	Fashion Art Illustration-I	SEC	0	2	2	25	50	75	3
BFD156	Elements of Design-I	CC	0	1	2	15	35	50	2
BFD157	Computer Applications	AECC	0	0	2	10	15	25	1
	TOTAL 8 3 18 155 345 500 20								
L - L	ecture, T - Tutorial	, P - Practical, C	A - (Contin	uous	Assessm	ent, EE - E	and Semester I	Exam

Note: CC- Core courses, AECC- Ability enhancement course, SEC-Skill enhancement course, DSE – Discipline specific elective, * GE - Elect any one from the prescribed, DSE -elect any two from the prescribed



YEAR I, SEMESTER II

COURSE CODE	COURSE TITLE	COURSE CATEGORY	H	OUR	S	EVALU SCH	JATION EME	SUBJECT TOTAL	CREDIT
			L	T	P	CA	EE		
BFD201	History of Fashion-II	CC	4	0	0	30	70	100	4
BFD202	Fundamental of Textiles	CC	4	0	0	30	70	100	4
BFD203	Traditional Indian Textiles	SEC	4	0	0	30	70	100	4
BFD251	Soft Skills	AECC	0	0	2	10	15	25	1
BFD252	Flat Pattern Making-II	CC	0	0	4	15	35	50	2
BFD253	Garment Construction- II	CC	0	0	4	15	35	50	2
BFD254	Elements of Design-II	CC	0	0	2	10	15	25	1
BFD255	Dyeing and Printing	SEC	0	0	2	10	15	25	1
BFD 256 BFD 257	Fashion Vector Graphics Coral draw	GE	0	0	2	10	15	25	1
			10	Δ.	16	155	245	500	20
	TOTAL	1.0.0	12	0	16	155	345	500	20
L - Le	L - Lecture, T - Tutorial, P - Practical, CA - Continuous Assessment, EE - End Semester Exam								

Note: CC- Core courses, AECC- Ability enhancement course, SEC-Skill enhancement course, DSE – Discipline specific elective, * GE - Elect any one from the prescribed, DSE -elect any two from the prescribed



YEAR II, SEMESTER III

BFD301 Fashion Forecast CC 4 0 0 30 70 100 4	COURSE	COURSE COURSE CATEGORY		Н	OUR	S	EVALUATION SCHEME		SUBJECT TOTAL	CREDIT
BFD302 World Art and Culture AECC 4 0 0 30 70 100 4	CODE		CATEGORI	L	T	P	CA	EE	IOIAL	
Culture	BFD301	Fashion Forecast	CC	4	0	0	30	70	100	4
BFD351	BFD302		AECC	4	0	0	30	70	100	4
Design CC 0 0 2 10 15 25 1	BFD303	Entrepreneurship	AECC	4	0	0	30	70	100	4
Pattern Making-I	BFD351		СС	0	0	2	10	15	25	1
BFD354 Fashion Photography GE 0 0 2 10 15 25 1	BFD352		CC	0	0	4	15	35	50	2
Photography GE 0 0 2 10 15 25 1	BFD353	Kid's Wear	SEC	0	0	4	15	35	50	2
BFD355 Photo Editing BFD356 Surface Ornamentation BFD357 World Famous Paintings DSE 0 0 2 10 15 25 1	BFD354		GF	0	0	2	10	15	25	1
Ornamentation BFD357 World Famous Paintings BFD358 Textiles DSE 0 0 2 10 15 25 1	BFD355	Photo Editing	GL		O		10			
Paintings BFD358 Textiles DSE 0 0 2 10	BFD356									
BFD358 Textiles	BFD357		DSE	0	0	2	10	15	25	1
BFD359 Divid Davis CC 0 0 2 10 15 25 1	BFD358									
Digital Design CC 0 0 2 10 12	BFD359	Digital Design	CC	0	0	2	10	15	25	1
TOTAL 12 0 16 160 340 500 20		TOTAL		12	0	16	160	340	500	20

Note: CC- Core courses, AECC- Ability enhancement course, SEC-Skill enhancement course, DSE – Discipline specific elective, * GE - Elect any one from the prescribed, DSE -elect any two from the prescribed



YEAR II, SEMESTER IV

COURSE CODE	COURSE TITLE	COURSE CATEGORY	Н	OUR	S		UATION IEME	SUBJECT TOTAL	CREDIT
			L	T	P	CA	EE		
BFD401 BFD402	Fashion Marketing and Merchandising Apparel Industrial Management	GE	2	0	0	15	35	50	2
BFD403	Fabric Studies								
BFD404	Fundamentals of Textile Design and Finishes	DSE	4	0	0	30	70	100	4
BFD405	Textile Science and Care								
BFD406	Industrial Learning and Internship	AECC	4	0	0	30	70	100	4
BFD451	Off Loom Techniques	SEC	0	0	2	10	15	25	1
BFD452	Advanced Pattern Making- II	CC	0	0	4	15	35	50	2
BFD453	Women's Wear	SEC	0	0	4	15	35	50	2
BFD455	Accessory Design	GE	0	0	2	10	15	25	1
BFD456	Jewelry Design								
BFD457	Minor Project	CC	0	2	4	30	70	100	4
	TOTAL		10	2	16	155	345	500	20

Note: CC- Core courses, AECC- Ability enhancement course, SEC-Skill enhancement course, DSE – Discipline specific elective, * GE - Elect any one from the prescribed, DSE -elect any two from the prescribed



YEAR III, SEMESTER V

COURSE CODE	COURSE TITLE	COURSE CATEGORY		COURSE HOURS		EVALUATION SCHEME		SUBJECT TOTAL	CREDIT
CODE		CATEGORI	L	T	P	CA	EE	IOTAL	
BFD501	Visual Merchandising	GE	4	0	0	30	70	100	4
BFD 502	Retail management	GL		Ů	Ü	20	70	100	•
BFD 503	Organizational Behavior	AECC	4	0	0	30	70	100	4
BFD504	Environmental Science	AECC	2	0	0	15	35	50	2
BFD551	Product Development	SEC	0	0	4	15	35	50	2
BFD552	Men's Wear	CC	0	0	4	15	35	50	2
BFD553	Functional Clothing	CC	0	0	4	15	35	50	2
BFD554	Draping Techniques	CC	0	0	4	15	35	50	2
BFD555	Grading	CC	0	0	2	10	15	25	1
BFD556	Summer Internship Report	AECC	0	0	2	10	15	25	1
	TOTAL		10	0	20	155	345	500	20

Note: CC- Core courses, AECC- Ability enhancement course, SEC-Skill enhancement course, DSE – Discipline specific elective, * GE - Elect any one from the prescribed, DSE -elect any two from the prescribed



YEAR III, SEMESTER VI

COURSE CODE	COURSE TITLE	COURSE CATEGORY	Н	IOUI	RS	EVALUA SCHE		SUBJECT TOTAL	CREDIT
			L	T	P	CA	EE		
BFD601	Human Values & Ethics	AECC	4	0	0	30	70	100	4
BFD651	Graduation Design Collection	СС	0	0	16	50	150	200	8
BFD652	Portfolio	CC	0	1	2	15	35	50	2
BFD653	Material Studies	CC	0	1	2	15	35	50	2
	TOTAL 4 2 20 110 290 400 16								
L - Le	ecture, T - Tutori	al, P - Practical, (CA -	Conti	inuous	s Assessmer	nt, EE -	End Semester l	Exam

Note: CC- Core courses, AECC- Ability enhancement course, SEC-Skill enhancement course, DSE – Discipline specific elective, * GE - Elect any one from the prescribed, DSE -elect any two from the prescribed



B.Sc. (Fashion Design): Semester-III BFD 301: FASHION FORECAST				
Teaching Scheme	Examination Scheme			
Lectures: 4 hrs/Week	Class Test -12 Marks			
Tutorials: Nil	Teachers Assessment – 6 Marks			
Credits: 4	Attendance – 12 Marks			
Cledits. 4	End Semester Exam – 70 marks			

Prerequisite: BFD451 Fashion Art & Design-II, BFD 456 Minor Project, BFD 551 Portfolio Development BFD 651 Graduation Design Collection

Course Objectives:

- 1. To explain in detail the importance of concept of fashion forecast
- 2. To give knowledge of fashion elements that help in creating fashion forecast.
- 3. To give an overview of different fashion terminology
- 4. To explain what different factors that affects fashion forecast and how fashion forecasting is done.
- 5. To give complete knowledge of importance of creative writing
- 6. To provide knowledge of fashion magazines, sources of design

Detailed Syllabus:

UnitI: Concept of fashion forecasting

Elements of fashion forecasting: Definition, Factors affecting fashion forecasting, Awareness of fashion trends, fairs and international centers, Sources of fashion forecast

Fashion elements: Types of silhouettes, Type of body shapes, Clothing categories for women, men's and children

Unit II: Fashion theories:

Fashion cycle, and theories, terms related to fashion

Study of fashion trends: Source of design, sources of forecasting fashion trends

Fashion forecast magazines: International and Indian fashion magazines

Knowledge of creative writing

UnitIII: Interpretation of fashion trends and forecast

Unit IV: Steps in fashion forecasting



Course Outcomes:

After completing the course, the student shall be able to:

- 1. To remember the importance of fashion forecasting for designers, manufacturers, retailers and consumers.
- 2. To understand the source of design creation and method of fashion forecasting.
- 3. To apply about the various International and Indian magazine that support relevant data forecasting.
- 4. To analyze the importance of silhouette, body shapes and creativity writing in the field of fashion.
- 5. To evaluate the difference between the clothing categories of women, men and kids.
- 6. To create how fashion forecasting is done by forecasters like designers, blogger, models, fashion leaders, celebrities.

Suggested Readings

- McKelvey, K., "Fashion Source Book", 1996, 1st edition, Wiley-Blackwell.
- Brannon, E. L., "Fashion Forecasting"., 2002.
- Phaidon Editors., "The Fashion Book".2016. Phaidon Press.
- Ireland, P. J. and Ireland, P., "Introduction to fashion design", 2003, Batsford.
- Scully, K., and Cobb, D. J. Color Forecasting for Fashion., 2012., Thames & Hudson.
- Tate, S. L., "Inside fashion design", 1998.,4 th Edition, Longman Pub Group.



B.Sc. (Fashion Design): Semester-III BFD 302:WORLD ART AND CULTURE				
Teaching Scheme Examination Scheme				
Lectures: 4 hrs/Week	Class Test -12 Marks			
Tutorials: 0 hr/Week	Teachers Assessment – 6 Marks			
Credits: 4	Attendance – 12 Marks			
Cledits. 4	End Semester Exam – 70 marks			

Prerequisite: BFD 101/201 History of fashion, BFD102 Fashion studies, BFD 151 Basic Drawing & Sketching, BFD 155 Fashion art and Illustration, BFD156/254 Element of Design, BFD203 Traditional Indian Textile, BFD 351 Fashion art & Design-I, BFD 356 Surface Ornamentation, BFD 357 World Famous painting, BFD 457 Minor Project, BFD 551 Portfolio Development, BFD 651 Graduation Design Collection.

Course Objectives:

- 1. To give complete knowledge about the world art and their artist.
- 2. To give knowledge about the elements of art and there uses in our design process.
- 3. To examine the world art and their techniques used in now days in fashion.
- 4. To Give knowledge about the Characteristics of different artist and their creation.
- 5. To give knowledge about the different type of medium and techniques they used in their art form.
- 6. To give knowledge for preparing the collection or garment with the help of different art form.

Detailed Syllabus:

I mitI.	Introduction	to the world	art and culture
	IIILI OGUCUON	to the world	art and cunture

Introduction to the Visual Arts

Elements of art, identification of design principles and elements used by artists

UnitII: Critiquing Art

Definition, benefits, and steps of art critique

Unit III: Prehistoric Art

Prehistoric sculptures, cave paintings

Palaeolithic and Neolithic art, megalith monuments

UnitIV: Ancient Art

Art of ancient Sumerians, Ancient Egyptian, and Ancient Greek

UnitV: Ancient Roman, Early Christian, and Medieval Art

UnitVI: Renaissance art

Characteristics, social factors influencing art, famous works by Leonardo da Vinci, Michelangelo, and

Raphael.



Unit VII: American art

Pre-Columbian art, art from major cultural empires in Mesoamerica and South America, including the Olmec, Maya, Aztec, and Inca cultures.

Indigenous art in North America such as beadwork, baskets, and totem poles.

UnitVIII: characteristics of Baroque, rococo, neoclassical and Romantic art

UnitIX: Modern Art

Art movements such as Impressionism, Postimpressionism, Expressionism, and Realism.

Characteristics of Impressionistic and Postimpressionistic art.

Course Outcomes:

After completing the course, the student shall be able to:

- 1. To remember develop a detailed knowledge about the different art forms.
- 2. To enable students to understand the working of artist in different ages or era.
- 3. To enable students to get inspired with the artist and get the concept to create something new.
- 4. To enable students to develop new design in form of modal or garment.
- 5. To develop ability to use element of design in better way.

Suggested Readings

- World Art an Introduction to the Art in Artefacts by Ben Burt.
- History of the world in 1000 objects by Smithsonian
- The Handy art history by Dickerson and Madelynn



B.Sc. (Fashion Design): Semester-III				
BFD 303:ENTREPRENEURSHIP				
Teaching Scheme	Examination Scheme			
Lectures: 4 hrs/Week	Class Test -12 Marks			
Tutorials: Nil	Teachers Assessment – 6 Marks			
Credits: 4	Attendance – 12 Marks			
Cledits. 4	End Semester Exam – 70 marks			

Prerequisite: BFD 401 Fashion Marketing and Merchandising, BFD 402 Apparel Industrial Management, BFD 457 Minor Project, BFD 501 Visual Merchandising, BFD 502 Retail Management, BFD 651 Graduation Design Collection

Course Objectives:

- 1. To give complete knowledge about significance of entrepreneurship.
- 2. To develop and strengthen entrepreneurial quality and motivation.
- 3. To give knowledge about entrepreneurial skills and understanding of running business efficiently.
- 4. To give knowledge about different types of entrepreneurships.
- 5. To give knowledge about development of business plan for setting up of enterprise.
- **6.** To give knowledge about methods of communication, financing, and accounting.

Detailed Syllabus:

Unit I: Entrepreneurship

Introduction to entrepreneurship, E-entrepreneurship, significance, types, and factors affecting entrepreneurial growth.

Unit II: Growth of entrepreneurship, socio-economic growth, problems, and factors affecting entrepreneurship, emerging concepts in entrepreneurial growth.

UnitIII: Communication, importance, barriers, and gateways to communication.

UnitIV: Entrepreneurial venture creation: idea generation, identifying opportunities, preparation of business plan-concepts, scope, significance and elements, marketing plan, venture project formulation, implementation, and evaluation.

UnitV: Financing and accounting: need, sources of finance, management of working capital, costing, break even analysis.

Unit VI: Boutique, Exporthouse, Buyinghouse, Franchiser and partnership procedure.



Course Outcomes:

After completing the course, the student shall be able to:

- 1. To remember and comprehend the concept and elements of business opportunity.
- 2. To understand about development of viable business plan to start new venture.
- 3. To apply and develop awareness about entrepreneurship and entrepreneurs.
- 4. To analyze the different types and practices of entrepreneurs in the market.
- 5. To evaluate and assess individual strengths and weakness from entrepreneurial perspective.
- 6. To create entrepreneurial mindset by learning key skills like creative thinking and communication.

Suggested Readings

- S.S. Khanka, 2013. Entrepreneurship Development, S. Chand and Co Ltd. New Delhi.
- Donald F Kuratko, 2014. Entrepreneurship- Theory, Process and Practice. Cengage Learning.
- Hisrich R.D, Peters M.P. 2013. Entrepreneurship, Tata McGraw-Hill.
- Mathew J Manimala, 2005. Entrepreneurship Theory at Cross Roads: Paradigms and Praxis, Dream Tech.
- Taneja& Gupta, Entrepreneurship Development New Venture Creation, Galgotia Publishing Company 2001.
- Gundry Lisa K., Entrepreneurship Strategy, SAGE Publications, Inc., 2007.



B.Sc. (Fashion Design): Semester-III BFD 351: FASHION ART AND DESIGN				
Teaching Scheme	Examination Scheme			
Lectures: 0 hrs/Week	Class Test -4 Marks			
Practical: 2	Teachers Assessment – 2 Marks			
Credit: 1	Attendance – 4 Marks			
Cicuit. 1	End Semester Exam – 15 marks			

Prerequisite BFD451 Fashion Art & Design-II, BFD456 Minor Project, BFD651 Graduation Design Collection

Course Objectives:

- 1. To give an overview knowledge of forecast and trend.
- 2. To give complete knowledge of market survey.
- 3. To describe art and designs elements.
- 4. To give the knowledge of all boards and working on inspirations and theme.
- 5. To give the knowledge of development of design range.

Detailed Syllabus:

Unit I: Concept Development based on market survey

Development of original design ideas and concepts, using elements and principles of art and design in creating fashion designs as per market survey and trends

Unit II: Design process based on current trend:

Development of boards

Working on theme

Study and application of forecast

Development of design range

Course Learning Outcomes:

After completing the course, the student shall be able to:

- 1. To remember about the design range.
- 2. To understand about the work on theme.
- 3. To apply figure out the whole concept of market survey.
- 4. To analyze the use elements and principles of art and design.
- 5. To evaluate about the knowledge of hand portfolio.
- 6. To create the all knowledge of developments of boards.

Suggested Readings

- Fashion Source Book, By Kathryn McKelvey
- The Fashion Book, By Phaidon Editors



B.Sc. (Fashion Design): Semester-III BFD 352: ADVANCED PATTERN MAKING-I		
Teaching Scheme	Examination Scheme	
Lectures: NIL	Class Test - 6 Marks	
Practical: 4	Teachers Assessment – 3 Marks	
Credits: 2	Attendance – 6 Marks	
Credits. 2	End Semester Exam – 35 marks	

Prerequisite: BFD 452 Advance Pattern Making II, BFD 552 Men's Wear, BFD 456 Minor Project, BFD 651 Graduation Design Collection

Course Objectives:

- 1. To give complete knowledge about the techniques of basic child block.
- 2. To explain different techniques of kids, wear pattern making.
- 3. To give an overview on various variation to be done in kids wear.
- 4. To explain the pattern making procedure for different types of kids wear garment
- 5. To explain the difference between the kids and adults bodice block.
- 6. To give knowledge of how to build the final product with the help & pattern making.

Detailed Syllabus:

ι	ni	t I	:0	Const	ruct	ion	of	basic	child	block	<
---	----	-----	----	-------	------	-----	----	-------	-------	-------	---

Unit II: Construction of panty and bloomer

Unit III: Construction of any one frock (A line, empire line, with yoke, with gathers, pleated)

Unit IV: Construction of romper/ dungaree

Unit V: Construction of skirt/ pants (with any one variation)

Unit VI: Construction of Sun Suits

Course Outcomes:

After completing the course, the student shall be able to:

- 1. To remember the techniques of basic child block
- 2. To understand the various pattern making techniques used in kids wear garment
- 3. To apply the various pattern making techniques in making of kids wear pattern.
- 4. Analyze the difference between types of variation to be done in constructing the kids wear pattern.
- 5. To evaluate the difference between the kids wear and adults bodice block.
- 6. To create the final product of kids wear according to the research.



Suggested Readings

- Armstrong, H.J., "Pattern making for fashion design", Pearson, 5th edition 2018.
- <u>Knowles.</u>, L. A., "Practical Guide to Patternmaking for Fashion Designers: Juniors, Misses and women", 2005, Fairchild Books
- Holman, G., "Pattern cutting made easy: A Step-by-Step Introduction, 2013
- Cooklin, G.," Pattern cutting for women's outerwear", 1994
- Rajput, C., A Professional Approach to Garment Construction and Pattern Making (Fashion Designing), 1st edition, 2001





B.Sc. (Fashion Design): Semester-III BFD 353: KID'S WEAR			
Teaching Scheme	Examination Scheme		
Lectures: Nil	Class Test -6 Marks		
Practical: 4	Teachers Assessment – 3 Marks		
Credits: 2	Attendance – 6 Marks		
Credits. 2	End Semester Exam – 35 marks		

Prerequisite: BFD 453 Women's Wear, BFD 456 Minor Project, BFD 552 Men's Wear, BFD 553 Functional Clothing, BFD 651 Graduation Design Collection

Course Objectives:

- 1. To give complete knowledge about elements of children clothing.
- 2. To explain construction of various variation of kids wear garment.
- 3. To give complete knowledge of construction of one frock with different variation.
- 4. To give knowledge about construction of romper/dungaree for children.
- 5. To give knowledge about construction of skirt/ pants/ legging.
- 6. To give knowledge about construction of sun suits.

Detailed Syllabus:

Unit I:Cons	two	of bosis	abild	blask
Unit ECons	LEUCLION	or pasic	CHHIA	DIOCK

Unit II: Construction of panty and bloomer

Unit III: Construction of any one frock (A line, empire line, with yoke, with gathers, pleated)

Unit IV: Construction of romper/dungaree

Unit V: Construction of skirt/ pants (with any one variation)

Unit VI: Construction of Sun Suits

Course Outcomes:

After completing the course, the student shall be able to:

- 1. To recognize the features of kids wear garments.
- 2. To understand the construction of different types of kids wear garments.
- 3. To apply the pattern making techniques to construct the garment.
- 4. To analyze the different construction methods to construct the garment
- 5. To evaluate the construction of sun suit.
- 6. To create the final product according to the research.



Suggested Readings

- Carla Hegeman Crim, 2014. Pattern Making for Kids' Clothes
- matrix pattern making for kids wear
- Winifred Aldrich1984 Metric Pattern Cutting for Children's Wear and Babywear
- Emma Hardy Making Children's Clothes: 25 Step-by-step Sewing
- Editor of Reader Digest., "A New complete guide to sewing", 2010
- Mortimer-Dunn, G. Pattern designs for children clothes.1996. B T Batsford Ltd.
- Armstrong, H.J., "Pattern making for fashion design", Pearson, 5th edition 2018.

Ebooks:

- Practical Sewing and Dress Making -
- http://brittlebooks.library.illinois.edu/brittlebooks_open/Books200912/allisa0001prasew/
- allisa0001prasew.pdf



B.Sc. (Fashion Design): Semester-III			
BFD 354: FASHION PHOTOGRAPHY			
Teaching Scheme	Examination Scheme		
Lectures: Nil	Class Test –4 Marks		
Practical: 2	Teachers Assessment – 2 Marks		
Credits: 1	Attendance – 4 Marks		
Cledits. 1	End Semester Exam – 15 marks		

Prerequisite: BFD456 Minor Project, BFD651 Graduation Design Collection

Course Objectives:

- 1. To provide the basics knowledge of photography.
- 2. To give the basic working knowledge of a DSLR camera.
- 3. Describe the elements of photographic lenses.
- 4. Explain all accessories of camera.
- 5. To give the knowledge of indoor and outdoor shoot
- 6. Describe the types and principles of fashion photography.

Detailed Syllabus:

Unit I: Basics of Photography

Basic working of a DSLR camera, Handling Still Camera, Lenses, Photo films, Black and White, Compositions of films, Camera Angels,

Lenses—controlling the image, Photographic lenses—prime & zoom lens, angle of view (Narrow & Wide Angle Lens), Aperture, Focal No. & Focal Length, Depth of focus, Depth of Field and how they work, Lens care.

Unit II:

Lighting, Equipment's, Focusing Lenses, Multi Camera Techniques, Special effects, learning about Software's, Shooting an outdoor or any monument, Lens perspective, film speed, flash gun, light meter Exposure Measurement of light – exposure metering system, Exposure control – relationship between shutter speed and aperture, Camera accessories: Tripod, monopod, filters, Lens hood.

Unit III:

Shooting of a product by creativity, appropriate background and Composition/ see the colors / Black & White. Outdoor Shoot: using Digital SLR and Mobile camera/developing an idea and practice taking a Photo feature on a specific topic by using self-clicked photographs from Digital Camera, Photographs should be of postcard size. Assignments on various lights effects. Shooting 'Textures' or various kinds of styles to get an idea of overall fashion.

Unit IV: Fashion photography: Principles, types, history and application.

Unit V: Visit to a studio.



Course Outcomes:

After completing the course, the student shall be able to:

- 1. To remember about the knowledge of basic photography.
- 2. To understand about the working knowledge of DSLR.
- 3. To apply the knowledge of photography's elements.
- 4. To analyze about the knowledge of advance photography with indoor and outdoor shoot.
- 5. To evaluate the knowledge of lenses of photography.
- 6. To create about the knowledge types and principles of fashion photography.

Suggested Readings

- Basic Photography John Hedgecoe. London: Collins & Brown
- The Color Photo Book Andreas Feininger. New Jersey: Prentice-Hall



B.Sc. (Fashion Design): Semester-III BFD 355: PHOTO EDITING		
Teaching Scheme	Examination Scheme	
Lectures: Nil	Class Test – 4 Marks	
Practical: 2	Teachers Assessment – 2 Marks	
Credits: 1	Attendance – 4 Marks	
Cieuts. I	End Semester Exam – 15 marks	

Prerequisite: BFD456 Minor Project, BFD651 Graduation Design Collection

Course Objectives:

- 1. To provide the basics knowledge of photo editing.
- 2. To give the basic working knowledge of photo editing softwares.
- 3. To impart knowledge about photo editing tools.
- 4. To impart knowledge of creation of images and graphics in photoshop
- 5. To give knowledge about colour settings and image proofing
- 6. Describe the types and principles of photo editing.

Detailed Syllabus:

Unit I: Introduction to photo editing

Editing software, photoshop environment, palettes, creating custom workspaces, setting preferences

Unit II: Basic image manipulation

Bitmap images, vector images, image size and resolution settings, scanning images and placing files

Unit III: Color basics and tools used

Color modes, color mode conversion, painting tools, brush settings, filling and stroking, layers, text, drawing,

Unit IV:Photo correction

Retouching, resolution, filters, retouching and repairing

Unit V: Vector drawing, animating GIF images

Unit VI: Producing and printing consistent color

Reproducing colors, color settings, image proofing and printing

Course Outcomes:

After completing the course, the student shall be able to:


- 1. To remember the concepts of photo editing.
- 2. To understand about the different software of photo editing.
- 3. To applyabout the editing tools.
- 4. To analyze about the different steps in photo editing.
- 5. To evaluate about the advance knowledge of photo correction.



6. To create about creation of animated gif images.

Suggested Readings

- Basic Photography John Hedgecoe. London: Collins & Brown
- The Color Photo Book Andreas Feininger. New Jersey: Prentice-Hall
- Adobe photoshop CS2 Classroom in book: New full color edition. Adobe Press.





B.Sc. (Fashion Design): Semester-III			
BFD 356: SURFACE ORNAMENTATION			
Teaching Scheme	Examination Scheme		
Lectures: Nil	Class Test – 4 Marks		
Practical: 2 hours/week	Teachers Assessment – 2 Marks		
Credits: 1	Attendance – 4 Marks		
Cicuits. 1	End Semester Exam – 15 marks		

Prerequisite: BFD 453 Women's Wear, BFD 456 Minor Project, BFD 552 Men's Wear, BFD 553 Functional Clothing, BFD 651 Graduation Design Collection

Course Objectives:

- 1. To give complete knowledge about methods of surface ornamentation techniques.
- 2. To explain construction of basic hand and machine embroidery
- 3. To give complete knowledge of traditional embroideries.
- 4. To give knowledge about traditional paintings.
- 5. To give knowledge about tools & equipment's used in surface ornamentation.
- 6. To give overview of different handicraft museum.

Detailed Syllabus:

Unit I: Introduction to various methods of surface ornamentation techniques

Embroidery and painting tool, embroidery threads and their classification, selection of threads, needle and cloth, brushes, spatula, tracing techniques, ironing and finishing of embroidered and painted articles

UnitII: Basic hand and machine embroidery

Variation of running stitch, back stitch, chain stitch, lazy daisy stitch, buttonhole stitch, feather stitch, herringbone stitch, knot stitch, satin stitch, cross stitch

UnitIII: Introduction to traditional embroidery

Kantha, chikankari, kasuti, zardozi, phulkari, kashidakari, mirror work

Unit IV: Introduction to traditional painting

Warli painting, Mudhubani painting and Kalamkari

UnitV: Visit to handicraft museum



Course Outcomes:

After completing the course, the student shall be able to:

- 1. To remember the basic elements of embroidery and painting.
- 2. To understand the importance basic embroidery stitches.
- 3. To apply the importance of traditional embroidery in fashion industry.
- 4. To analyze the importance of Indian painting.
- 5. Evaluate the warli and madhubani and kalamkari painting.
- 6. To create about different art and craft museum.

Suggested Readings

- ShailaijaD.Naik, Traditional Embroideries of India
- Rakesh Kumar, Encyclopedia of Indian Paintings
- KapilaVatayayan, Embroidery in Asia Sui Dhaga,
- Mary E Woring, Handbook of traditional embroidery
- Jamila Brijbhushan, Indian Embroidery
- Sudha Satyawadi, Unique art of Warli Painting
- Bharti Dayal, Madhubani Art: Indian Art Series



B.Sc. (Fashion Design): Semester-III BFD 357: WORLD FAMOUS PAINTINGS		
Teaching Scheme	Examination Scheme	
Lectures: Nil	Class Test – 4 Marks	
Practical: 2 hours/week	Teachers Assessment – 2 Marks	
Credits: 1	Attendance – 4 Marks	
Cicdits. 1	End Semester Exam – 15 marks	

Prerequisite: BFD 101/201 History of fashion, BFD102 Fashion studies, BFD 151 Basic Drawing & Sketching, BFD 155 Fashion art and Illustration, BFD156/254 Element of Design, BFD203 Traditional Indian Textile, BFD 351 Fashion art & Design-I, BFD 356 Surface Ornamentation, BFD 357 World Famous painting, BFD 457 Minor Project, BFD 551 Portfolio Development, BFD 651 Graduation Design Collection.

Course Objectives:

- 1. To give knowledge about visual arts.
- 2. To give knowledge about elements and principles of art.
- 3. To explain the concept of art critiquing.
- 4. To give knowledge of famous artists.
- 5. To give knowledge about famous artworks and their elements.
- 6. To explain the method of critiquing the famous paintings.
- 7. To develop documentation of paintings of famous artists and critiquing the art.

Detailed Syllabus:

Unit I: Introduction to Visual Art

Definition, forms of visual art, art movements and art periods.

Unit II: Elements and Principles of Art

Definition of elements of art, principles of art, identification of art principles used by artists, arrangement of design principles using art principles

UnitII: Critiquing Art

Definition, procedure, and importance

UnitIII: Famous artists and their artworks

Leonardo da Vinci, Vincent van Gogh, Edvard Munch, Pablo Picasso, Sandro Botticelli and Michelangelo

Unit IV: Critiquing the paintings of famous artists

Unit V: Practical/lab work of paintings



Course Outcomes:

After completing the course, the student shall be able to:

- 1. To remember about the knowledge of visual art.
- 2. To understand about the elements and principles of art.
- 3. To apply the knowledge of art critiquing.
- 4. To analyze about work of famous painters.
- 5. To evaluate the knowledge of use of elements and principles of art to develop art pieces.
- 6. To create about the knowledge of different types of artworks.

Suggested Readings

- Great Paintings: The World's Masterpieces Explored and Explained (Dk Art & Collectables), 2019.
- Artists: Their Lives and Works by DK
- The Handy art history by Dickerson and Madelynn



B.Sc. (Fashion Design): Semester-III BFD 358: TEXTILES		
Teaching Scheme	Examination Scheme	
Lectures: Nil	Class Test – 4 Marks	
Practical: 2 hours/week	Teachers Assessment – 2 Marks	
Credits: 1	Attendance – 4 Marks	
Cicults. 1	End Semester Exam – 15 marks	

Prerequisite: BFD 453 Women's Wear, BFD 456 Minor Project, BFD 552 Men's Wear, BFD 553 Functional Clothing, BFD 651 Graduation Design Collection

Course Objectives:

- 1. To give complete knowledge about different fabrics used for traditional art pieces.
- 2. To explain construction basic hand and machine embroidery
- 3. To give complete knowledge of traditional embroidery
- 4. To give knowledge about traditional painting.
- 5. To give knowledge Warli painting, Mudhubani painting Kalamkari.
- 6. To give overview of different handicraft museum.

Detailed Syllabus:

Unit 1: Textile for seating

Upholstery fabrics for domestic applications – scope,

fixed upholstery, non-stretch loose covers, stretch covers.

Upholstery fabrics for contract use – general, automotive applications, Commercial applications.

Unit II: Window Textiles

Sun filters (Sheers and nets), Semi-sheers, Reflectivetextiles, curtain fabrics & drapes, Blinds. Definition, forms of visual art, art movements and art periods.

Unit III: Fabrics for Wall Covering, Textile Art

Tapestries, Wall hangings, Textilesfor screens & Room Dividers.

Unit IV: Kitchen Textiles

Aprons, Dish cloth, Teacosy, Bread bag, Mittens, Pot Holders, Table Mats – Construction & manufacturing details.

Unit V: General

Hand / machine embroidered scarves, stoles, shawls, Madeups used in hospitals.



Course Outcomes:

After completing the course, the student shall be able to:

- 1. To remember the basic elements of embroidery and painting.
- 2. To understand the importance basic embroidery stitches.
- 3. To apply the importance of traditional embroidery in fashion industry.
- 4. To analyze the importance of Indian painting.
- 5. To evaluate the warli and madhubani and kalamkari painting.
- 6. To create about different art and craft museum.

Suggested Readings

- Textile Floor coverings by G.H. Crawshaw, Textile Progress, Vol.9, No.2, The Textile Inst. Publisher
- Interior Furnishing by Mortimer O.Shea, Textile Progress, Vol.11, No.1, The Textile Institute, Publication.
- Mary E Woring, Handbook of traditional embroidery



B.Sc. (Fashion Design): Semester-III BFD 359: DIGITAL DESIGN		
Teaching Scheme	Examination Scheme	
Lectures: Nil	Class Test – 4 Marks	
Practical: 2 hours/week	Teachers Assessment – 2 Marks	
Credits: 1	Attendance – 4 Marks	
Cicuits. 1	End Semester Exam – 15 marks	

Prerequisite: BFD 453 Women's Wear, BFD 456 Minor Project, BFD 552 Men's Wear, BFD 553 Functional Clothing, BFD 651 Graduation Design Collection

Course Objectives:

- 1. To give complete knowledge about the illustrator software.
- 2. To understand the different types of fileentertain
- 3. To give complete knowledge of different tools and techniques.
- 4. To give the knowledge about the picture difference between vector and graphic image.
- 5. To give the complete knowledge of flat and digital fashion illustration.
- 6. To give the knowledge of print, fabric texture.

Detailed Syllabus:

Unit I: Introduction to Adobe illustrator basics

Vector and bitmap image color modes/ how to open, crate and save a new file/costumise the work area/work space

Unit II: Introduction and use of tools.

Rectangular Marquee Tool & Elliptical marquee tool & single row marquee tool, single column marquee tool, Move tool, magic wand tool, quick selection tool, lasso tool, polygonal lasso tool, magnetic lasso tool,

Crop tool, slice tool, slice select tool, eyedropper tool, color sampler tool, ruler tool, note tool, count tool, Blur tool, sharpen tool, smudge tool, dodge tool, burn tool, sponge tool.

Unit III: Working with layers & layers styles.

In this process student will learn how to work on multiple layer

Unit IV: Masking and board

Layer Mask, Vector Mask Merge Layers, Flatten all layers Matting, inspiration, theme, mood, color, print developing board and other.

Unit V: Digital Illustration

Fashion croque, fur, hair, glitter effect, prints developing on the dress, different fabric texture,

Unit VI: Flat Sketching with Details

Creating Flat sketch with details.



Course Outcomes:

After completing the course, the student shall be able to:

- 1. To remember the basics of adobe illustrator software.
- 2. To understand the different type of file extension used in the software.
- 3. To apply the various tools and techniques to develop the various design with the help of software.
- 4. To analyze the difference between the vector image and graphic image.
- 5. To evaluate the difference between flat and digital illustration
- 6. To create the difference types of poster, pamphlets, logo, garment as a final project

Suggested Readings

- Illustrator for beginners-by Tastytuts (e-book)
- Illustrator workshop-by Jeff (e-book)



B.Sc. (Fashion Design): Semester-IV BFD 401: FASHION MARKETING AND MERCHANDISING		
Teaching Scheme	Examination Scheme	
Lectures: 2 hours/week	Class Test -3 Marks	
Practical: Nil	Teachers Assessment – 3 Marks	
Credits: 2	Attendance –6 Marks	
Credits. 2	End Semester Exam – 35 marks	

Prerequisite: BFD 453 Women's Wear, BFD 456 Minor Project, BFD 552 Men's Wear, BFD 553 Functional Clothing, BFD 651 Graduation Design Collection

Course Objectives:

- 1. To give complete knowledge about different sector of marketing.
- 2. To explain factors and function of fashion marketing.
- 3. To give complete knowledge of market mix and product mix.
- 4. To give knowledge about the fashion show.
- 5. To give knowledge of fashion merchandising.
- 6. To give overview of different merchandising.

Detailed Syllabus:

Unit I: Marketing

- Introduction and definition
- Factors influencing marketing concept, marketsegment.
- Classification of market-domestic, national, international and E-market,
- Marketing and product mix, range planning,
- Study of 4 P'S product, price, place, promotion.
- OSTING AND PRICING STRATERIGIES (Costing principles-cost of goods-direct materials, direct labor, manufacturing overhead), (Costing strategies-direct costing, absorption, and activity based, blended), (Pricing strategies—rigid calculation, subjective pricing)

Unit II: Fashion Marketing and Forecasting

- Introduction
- Size and structure of fashion market micro and macro
- Market Weeks Trade Fairs, fashion fares, Fair growth.
- Development of Fashion forecasting process
- Forecast reports: Fibre, Fabric and colour.
- Short and Long term



Unit III: Fashion Shows

- Introduction to Fashion Shows
- Arranging a Fashion event
- Theme of the Show
- Selection of Models
- Advertising and Media planning

Unit IV: Merchandising

- Introduction to sourcing
- The phases of sourcing 4.3 Selection of buyers, buying house, buying agency.
- Role of merchandiser in apparel industry
- Merchandising Calendar and Display calendar
- Types of merchandising
- Merchandising example

Course Outcomes:

After completing the course, the student shall be able to:

- 1. To remember the basic knowledge of market sectors.
- 2. To understand the importance of fashion market in India.
- 3. To apply the fashion shows.
- 4. To analyze the importance of fashion merchandising.
- 5. To evaluate the knowledge of types of merchandising.
- 6. To cretae about the product mix and marketing mix.

Suggested Readings

- Fashion Marketing Mike Easey ed. Oxford, Blackwell Science Ltd.ß
- A.JeannetteJarrow, Miriam Guerreiro and Beatrice Judelle, "Inside the Fashion Business",.
- Frings, Gini Stephens, "Fashion: From Concepts to Consumer", Prentice-Hall of India, 8th edition, 2004.
- Visual Merchandising and display Martin M pegler



B.Sc. (Fashion Design): Semester-IV BFD 402: APPAREL INDUSTRIAL MANAGEMENT			
Teaching Scheme	Examination Scheme		
Lectures: 2 hours/week	Class Test -3 Marks		
Practical: Nil	Teachers Assessment – 3 Marks		
Credits: 2	Attendance –6 Marks		
Cledits. 2	End Semester Exam – 35 marks		

Prerequisite: BFD 453 Women's Wear, BFD 456 Minor Project, BFD 552 Men's Wear, BFD 553 Functional Clothing, BFD 651 Graduation Design Collection

Course Objectives:

- 1. To give knowledge about management and its different levels.
- 2. To explain about working of apparel industry.
- 3. To impart knowledge about organization and its types.
- 4. To give complete knowledge of garment manufacturing process.
- 5. To give knowledge about latest trends in apparel industry
- 6. To give overview of policies for apparel sector.

Detailed Syllabus:

Unit I: Introduction of apparel industry

Importance, objectives, principles, and functions of management.

Unit II: Management levels of apparel industry

Levels of management or managerial hierarchy: top, middle, and lower management

Unit III: History of Textile industry

History of textile industry: organizational structure and levels.

Unit IV: Domestic and export house

Readymade garment manufacture and export process.

Unit V: Management aids:

statistical and cost control, laboratory control, operational research, work study and method study, scientific research and development, communication



Course Outcomes:

After completing the course, the student shall be able to:

- 1. To remember Gain knowledge on management and different levels of management.
- 2. To understand history of apparel industry.
- 3. To apply about organization: concept, principles and types.
- 4. To analyze comprehend the various steps involved in garment manufacturing.
- 5. To evaluate about management aids.
- 6. To create get an insight into importance of personnel management.

Suggested Readings

- Introduction to clothing manufacture- Gerry Cooklin
- Textiles-Law and policy-Somasekhar and Raj Mogli
- Encyclopedia of Textiles- P.V. Vidya Sagar
- Garment Exports- Darlie o Koshy



B.Sc. (Fashion Design): Semester-IV BFD 403: FABRIC STUDIES	
Teaching Scheme	Examination Scheme
Lectures: 4 hours/week	Class Test -12 Marks
Practical: Nil	Teachers Assessment – 6 Marks
Credits: 4	Attendance – 12 Marks
	End Semester Exam – 70 marks

Prerequisite: BFD453 Garment Construction-III, BFD451 Fashion Art & Design-II, BFD454 Draping Techniques-I, BFD553 Garment Construction-IV, BFD554 Textile Project, BFD456 Minor Project, BFD651 Graduation Design Collection

Course Objectives:

- 1. To describe all methods of fabric formation.
- 2. To give the knowledge of natural fabrics and synthetic fabrics.
- 3. To describe the properties of fabrics.
- 4. To introduce the pile fabric and knit fabric.
- 5. To give the knowledge of all trims and fasteners.
- 6. To explain the whole glossary of the fabrics.

Detailed Syllabus:

Unit I: Different methods of fabric formation

weaving, knitting, and bonding.

UnitII: Study of the different types of natural fabrics and their properties

Cotton fabric, Wool fabric, and Silk fabric.

Unit III: Study of the different types of synthetic fabric and their properties

Rayon, polyester, and nylon

Unit IV: Study of the different types of Pile Fabrics and Knit Fabrics

Pile fabric and knit fabric

Unit V: Glossary of other fabric terms and suitability of different fabrics for various types of garments

Glossary of other fabric terms and suitability of different fabrics for various types of garments

UnitVI: Study of the different types of Trims and Fasteners, Facing, Interfacings and Interlinings

Trims, fasteners, facing, interfacing, and interlinings.

UnitVII: Visit to Textile Industry



Course Outcomes:

After completing the course, the student shall be able to:

- 1. To remember about the knowledge of fabric formation of weaving, knitting and bonding.
- 2. To understand the properties of all natural and synthetic fabrics.
- 3. To apply about the knowledge of natural and manmade fabrics.
- 4. To analyze about all fabric trims, fasteners, facing and interlining.
- 5. To evaluate the glossary of other fabric terms.
- 6. To create about the fibers and yarns.

Suggested Readings

- Fabric for fashion the swatch book by Amanda Johnston
- Fundamentals of Textiles & Their Care, By Shuseela Dhantyagi



B.Sc. (Fashion Design): Semester-IV BFD 404: FUNDAMENTALS OF TEXTILE DESIGN AND FINISHES	
Teaching Scheme	Examination Scheme
Lectures: 4 hours/week	Class Test -12 Marks
Practical: Nil	Teachers Assessment – 6 Marks
Credits: 4	Attendance – 12 Marks
	End Semester Exam – 70 marks

Prerequisite: BFD 453 Women's Wear, BFD 456 Minor Project, BFD 552 Men's Wear, BFD 553 Functional Clothing, BFD 651 Graduation Design Collection

Course Objectives:

- 1. To give complete knowledge about different techniques of textile designing.
- 2. To explain about the concept of fabric finishes.
- 3. To give complete knowledge of different mechanical finishes.
- 4. To give knowledge about stiffeners and softeners.
- 5. To give knowledge of special finishing of wool and silk.
- 6. To give knowledge about energy efficient finishing processes.

Detailed Syllabus:

Unit I: Techniques of designing textiles.

weaving, knitting, dyeing, printing, and other methods.

UnitII: Introduction to finishing types and importance

Introduction of finishing and importance, types of finishing.

UnitIII: Mechanical finishes

Sulfurization, Wrinkle-resist finishing, Need, General approach for obtaining finished product, Cross-linking agents, Catalysts needed, Process

Unit IV: Finishes

Stiffeners and Softeners Waterproof, Water repellent, Waterproof breathable finishing, Flame retardants, Antimicrobial finishing, Bio-polishing, Soil repellency and Soil release finishing

Unit V: Finishing of wool and silk

Milling, setting, Shrink-resistant finishing, Special finishing of silk

UnitVI:Energy efficient technology and finishing of synthetics

Low liquor application and foam finishing, heat setting, Antistatic and other special finishing



Course Outcomes:

After completing the course, the student shall be able to:

- 1. To remember the basic techniques of textile designing.
- 2. To understand the importance of textile finishes.
- 3. To apply the importance of mechanical finishes.
- 4. To analyze the importance of synthetic finishes.
- 5. To evaluate about the concept of stiffeners and softeners in textile processing.
- 6. To create about different innovative advancements in textile finishes.

Suggested Readings

- Sekhri. Seema, 2010. Textbook of Fabric Science: Fundamentals to Finishing.
- Fundamentals of Textiles & Their Care, By ShuseelaDhantyagi



B.Sc. (Fashion Design): Semester-IV BFD 405: TEXTILE SCIENCE AND CARE	
Teaching Scheme	Examination Scheme
Lectures: 4 hours/week	Class Test -12 Marks
Practical: Nil	Teachers Assessment – 6 Marks
Credits: 4	Attendance – 12 Marks
	End Semester Exam – 70 marks

Prerequisite: BFD 453 Women's Wear, BFD 456 Minor Project, BFD 552 Men's Wear, BFD 553 Functional Clothing, BFD 651 Graduation Design Collection

Course Objectives:

- 1. To give complete knowledge about different fabrics.
- 2. To explain properties of fibers.
- 3. To give complete knowledge of manufacturing of textiles fibers.
- 4. To give knowledge about laundry.
- 5. To explain the difference between natural and synthetic
- 6. To give overview of different laundry methods according to fabric.

Detailed Syllabus:

Unit -I Introduction to Textile fibers

- Terms and definition related to textile.
- Importance of textile
- Fibers, filaments, yarns- spun yarns, filament yarns,
- sewing threads
- Fabrics- woven, knitted, non-woven.
- Classification and nature of fibers

Unit-II General fiber properties

- Fiber length
- Fiber strength
- Flexibility
- Spinnability
- Uniformity
- Density
- Luster
- Moisture & Moisture regain
- Water-repellant fibers.
- Resiliency & compressibility.
- Chemical, Environmental & other properties.

Unit- III Manufacturing processes and properties of Textile fibers



Brief introduction about manufacturing processes and physical

& Chemical properties of following textile fibers.

- Cotton.
- Silk.
- Wool.
- Polyester.
- Acrylic.
- Nylon

Unit – IV Laundry of natural fabric

- Cotton.
- Silk.
- Wool.

Unit – VI Laundry of synthetic fabric

- Polyester.
- Acrylic.
- Nylon

Course Outcomes:

After completing the course, the student shall be able to:

- 1. To remember the basic knowledge of fibers.
- 2. To understand the properties of textiles fibers.
- 3. To apply the importance of Natural fibers and synthetic fibers.
- 4. To analyze the manufacturing of fibers.
- 5. To evaluate the basic knowledge of laundry.
- 6. To create about different laundry according to fibres.

Suggested Readings

- Deulkar, D. (1976). Household Textiles and Laundry Work. Delhi: Atmaram Sons
- Marsh, J. T. (1979) Introduction to Textile Finishing, Mumbai: BI Publication
- Vigo, T. L (1997). Textile processing and properties, preparation, dyeing finishing and performance. Amsterdam: Elsevier Sciences.



B.Sc. (Fashion Design): Semester-IV BFD 406: INDUSTRIAL LEARNING AND INTERNSHIP	
Teaching Scheme	Examination Scheme
Lectures: 4 hours/week	Class Test -12 Marks
Practical: Nil	Teachers Assessment – 6 Marks
Credits: 4	Attendance – 12 Marks
	End Semester Exam – 70 marks

Prerequisite: BFD 453 Women's Wear, BFD 456 Minor Project, BFD 552 Men's Wear, BFD 553 Functional Clothing, BFD 651 Graduation Design Collection

Course Objectives:

- 1. To give complete knowledge of garment industry.
- 2. To give an overview of different departments
- 3. To explain the difference between sampling and merchandising department.
- 4. To describe various sewing technology and there uses.
- 5. To give the knowledge of various tools and equipment used in industry
- 6. To understand the industrial knowledge practically.

Detailed Syllabus:

Unit I: Apparel Industry

- Domestic industry
- Export industry
- Buying house

Unit II: Introduction to Garment manufacturing process

- Introduction to different departments, working principles of various departments.
- Flow chart of various department
- Introduction Sewing, cutting& finishing department.
- Different machinery used; comparative analysis; (demonstration of machineries in action)

Unit III: Introduction to Sewing Technology

- Basic sewing machine, various parts, types & functions of sewing machines.
- Understanding the simple problems of sewing machine and its maintenance

Unit IV: Sewing machines

- Different sewing machines used- different bed types, their uses and comparative analysis.
- Different stitch and seam types, properties & use
- Stitch and seam Class Series diagrams, their comparative analyses

Unit V: Cutting Machine

Straight knife, Band knife, End cutter, Auto cutter, die cutter, Round knife, Drilling machine, Notching machine &Hot drill

Unit VI: Fusing & Pressing Technology

Machinery, equipment & process of Fusing Technology



Course Outcomes:

After completing the course, the student shall be able to:

- 1. To remember the work process of garment industry.
- 2. To understand the different working process of different departments of different industrial houses.
- 3. To apply the different process involved in garment industry to develop the report with the help of internship
- 4. To analyze the different types of sewing technology used in the industrial sectors.
- 5. To evaluate the different types of working process and technology used in garment industry.
- 6. To create the industrial report to understand the working of the industrial working

Suggested Readings

- A Guide to Fashion Sewing, By Amaden-Crawford
- Introduction to clothing production management, By A J Chuter



B.Sc. (Fashion Design): Semester-IV BFD 451: OFF LOOM TECHNIQUES	
Teaching Scheme	Examination Scheme
Lectures: NIL	Class Test -4 Marks
Practical: 2 Hours/week	Teachers Assessment – 2 Marks
Credits: 1	Attendance – 4 Marks
	End Semester Exam – 15 marks

Prerequisite: BFD 457 Minor Project, BFD 651 Graduation Design Collection

Course Objectives:

- 1. To give complete knowledge about different methods of fabric construction.
- 2. To give knowledge about different off loom weaving techniques.
- 3. To give knowledge about construction of knotted rugs.
- 4. To give knowledge about development of products with crocheting.
- 5. To give knowledge about different macrame techniques.
- 6. To give knowledge about string art.

Detailed Syllabus:

Unit I: Introduction of off loom weaving
Introduction to different techniques of off loom weaving.

Unit II: Rug's construction

Construction of rugs with different knotting techniques.

Unit III: Crocheting

Development of product using different crocheting techniques.

Unit IV: Macrame

Development of product using different macrame techniques.

Unit V: Final Product

Development of product using string art.

Course Outcomes:

After completing the course, the student shall be able to:

- 1. To remember the process of fabric construction without loom.
- 2. To understand Differentiate between process of development of fabric with and without loom.
- 3. To apply about the various methods of construction of fabric with different techniques.
- 4. To analyze the construction of fabric through knotting and crocheting.
- 5. To evaluate the construction of fabric through different macramé techniques.
- 6. To create the construction of fabric through string art.



Suggested Readings

- Kline Linda, 2006. Beginner's Guide to Oriental Rugs, Ross Books. USA.
- Margaret Hubert, 2011. The Complete Photo Guide to Crochet, Creative Publishing International.
- Hardie Zedenius, 2017. Macrame: The Art of Creative Knotting for Your Home, Crafts and Hobbies.
- Jesse Dresbach, 2016. DIY String Art, Crafts and Hobbies.

E-Book

• Jane Crowfoot, 2016. Ultimate Crochet Bible: A Complete Reference with Step by Step Techniques, Collins and Brown





B.Sc. (Fashion Design): Semester-IV	
BFD 452: ADVANCED PATTERN MAKING-II	
Teaching Scheme	Examination Scheme
Lectures: Nil	Class Test -12 Marks
Practical: 4 Hours/week	Teachers Assessment – 6 Marks
Credits: 2	Attendance – 12 Marks
	End Semester Exam – 35 marks

Prerequisite: BFD 552 Men's Wear, BFD 456 Minor Project, BFD 651 Graduation Design Collection

Course Objectives:

- 1. To give complete knowledge about construction of design features in women's garments
- 2. To explain the conversion of torso to bridal wear
- 3. To give an overview of stitching of female Indian traditional wear
- 4. To explain the difference between male and female night wears
- 5. To explain the pattern making and construction of various blouse styles.
- 6. To give knowledge about construction details of western wear.

Detailed Syllabus:

Unit I: Variations of evening gown/bridal wear	
Adapting torso block to evening gown.	
Unit II: Variations of blouse	
Simple blouse, Princess line, corset, choli blouse	
Unit III: Patterns making	
Patterns of Kurta, Salwar, (Kaftan/poncho/shrug/cape.)	
Unit IV: Patterns of garment categories	
Formal/casual wear, Resort/Lingerie wear	
Unit V: Bathrobe /nightwear	
Patterns of male and female nightwear.	
Unit VI: Pattern of unisex garment	
Unisex According to fashion treads.	

Course Outcomes:


After completing the course, the student shall be able to:

- 1. To remember the construction and finishing of details in female garments.
- 2. To understand the manufacturing female Indian wear.
- 3. To apply about the variation in pattern of different types of blouses for Indian and western wear
- 4. To evaluate about adaptation of torso for construction of bridal wear.
- 5. To analyze the difference between constructions of female and male wear.
- 6. To create that how design details are stitched and finished.



Suggested Readings

- Armstrong, H.J., "Pattern making for fashion design", Pearson, 5th edition 2018.
- Norma R. H and Carolyn J. K.Pattern Making by the Flat-Pattern Method.1998. 8th Edition. Prentice Hall
- Mortimer-Dunn, G. Pattern designs for children's clothes. 1996. B T Batsford Ltd.
- Knowles., L. A., "Practical Guide to Patternmaking for Fashion Designers: Juniors, Misses and women", 2005, Fairchild Books
- Holman, G., "Pattern cutting made easy: A Step-by-Step Introduction, 2013
- Cooklin, G.," Pattern cutting for women's outerwear", 1994
- Rajput, C., A Professional Approach to Garment Construction and Pattern Making (Fashion Designing), 1st edition, 2001
- Zarapkar, K.R. A system of cutting.2008. Navneet Publications





B.Sc. (Fashion Design): Semester-IV BFD 452: WOMEN'S WEAR	
Teaching Scheme	Examination Scheme
Lectures: Nil	Class Test -12 Marks
Practical: 4 Hours/week	Teachers Assessment – 6 Marks
Credits: 2	Attendance – 12 Marks
Cicuits. 2	End Semester Exam – 35 marks

Prerequisite: BFD 456 Minor Project, BFD 552 Men's Wear, BFD 553 Functional Clothing, BFD 651 Graduation Design Collection

Course Objectives:

- 1. To give knowledge about the stitching of formal wear for women.
- 2. To explain how princess line dress and their variation are stitched and finished.
- 3. To explain difference in construction of cape/ poncho/kaftans/ shrug.
- 4. To explain construction details of beach or resort wear.
- 5. To give knowledge about stitching unisex garments.

Detailed Syllabus:

Unit I: Construction of evening gown	bridal wear
---	-------------

Construction of formal two-piece dress: formal top/vest and skirt

Unit II: Variation of blouse

Construction of simple blouse, princess line and choli blouse/corset

Unit III: Construction of garment

Construction of cape/ poncho/ kaftans/ shrug.

Unit IV: Construction of garment categories

Formal/casual wear, Resort/Lingeriewear, Bathrobe/nightwear

Unit V: Unisex garment

Construction of unisex garment.



Course Outcomes:

After completing the course, the student shall be able to:

- 1. To remember about the stitching of formal wear.
- 2. To understand how different princess line dress are attached and finished.
- 3. To apply about specification required to stitch cape/ poncho/kaftans/ shrug.
- 4. To analyze stitch different variations of beach or resort wear
- 5. To evaluate differentiate between designers and mass production in terms of stitching.
- 6. To create knowledge of how unisex dresses are constructed.

Suggested Readings

- Armstrong, H.J., "Pattern making for fashion design", Pearson, 5th edition 2018.
- Holman, G., "Pattern cutting made easy: A Step-by-Step Introduction, 2013
- Cooklin, G.," Pattern cutting for women's outerwear", 1994
- Rajput, C., A professional Approach to Garment Construction and Pattern Making(Fashion Designing), 1st edition, 2001



B.Sc. (Fashion Design): Semester-IV BFD 455: ACCESSORY DESIGN	
Teaching Scheme	Examination Scheme
Lectures: NIL	Class Test -4 Marks
Practical: 2 Hours/week	Teachers Assessment – 2 Marks
Credits: 1	Attendance – 4 Marks
	End Semester Exam – 15 marks

Prerequisite: BFD 457 Minor Project, BFD 651 Graduation Design Collection, BFD 653 Material Studies

Course Objectives:

- 1. To give knowledge about different types of fashion accessories.
- 2. To give knowledge about current fashion and trends in accessories.
- 3. To impart information about jewelry as an accessory.
- 4. To give knowledge about construction of handbags and belts.
- 5. To give knowledge about construction of scarves and hats.
- **6.** To give knowledge about construction of footwears.

Detailed Syllabus

Unit I: Introduction of accessories

Introduction to fashion accessories, definition, history and classification and their designing.

Unit II: Handbags & Belts

Designing and development of handbags and belts.

UnitIII: Scarves & Hats

Designing and development of scarves and hats.

Unit IV:Footwears

Designing and development of footwears.

Unit V: Jewelry

Designing and development of jewelry (earrings).

Course Outcomes:


After completing the course, the student shall be able to:

- 1. To remember the types of fashion accessories.
- 2. To understand the importance of accessories in fashion industry.
- 3. To apply about the process of effective research and drawing inspiration from pre-existing accessories.
- 4. To analyze and predict the need of target market for preparation of different accessories.
- 5. To evaluate the construction of handbags, belts, scarves and hats.
- 6. To create the construction of footwear and earrings.



Suggested Readings

- Editor of Reader Digest., 2010 "A New complete guide to sewing",
- Jay Diamond and Ellen Diamond, 2008. Fashion Apparel Accessories and Home Furnishings, Pearson Education.
- Pamela Stecker, 1996. Fashion Design Manual, Macmillan Co. Australia.
- Navneet Kaur, 2010. Comdex Fashion Design, Dreamtech Press





B.Sc. (Fashion Design): Semester-IV	
BFD 456: JEWELRY DESIGN	
Teaching Scheme	Examination Scheme
Lectures: NIL	Class Test -4 Marks
Practical: 2 Hours/week	Teachers Assessment – 2 Marks
Credits: 1	Attendance – 4 Marks
	End Semester Exam – 15 marks

Prerequisite: BFD 457 Minor Project, BFD 651 Graduation Design Collection, BFD 653 Material Studies

Course Objectives:

- 1. To give complete knowledge about different types of jewelries.
- 2. To give knowledge about methods of jewelry preparation.
- 3. To give knowledge about designing and development of metal jewelry.
- 4. To give knowledge about designing and development of quilling, origami, yarn, and fabric jewelry.
- 5. To give knowledge about designing and development of beaded jewelry.
- 6. To give knowledge about designing and development of resin jewelry.

Detailed Syllabus:

Unit I: Introduction of Jewelry

Introduction to jewelry design, classification of jewelry, design and color theory.

UnitII: Metal Jewelry

Designing and development of metal jewelry.

UnitIII: Jewelry with Different techniques.

Designing and development of quilling jewelry, origami jewelry, yarn, and fabric jewelry.

Unit IV: Beaded Jewelry

Designing and development of beaded jewelry.

UnitV: Resin Jewelry

Designing and development of resin jewelry.



Course Outcomes:

After completing the course, the student shall be able to:

- 1. To remember the different types of jewelries.
- 2. To understand the importance of conceptualizing jewelry designs and their construction.
- 3. To apply and extend design ideas through intensive market research to develop diverse range of jewelry collection.
- 4. To analyze the construction of metal jewelry.
- 5. To evaluate the construction of quilling origami yarn and fabric jewelry.
- 6. To create the construction of beaded and resin jewelry.

Suggested Readings

- Stuller, 2012. The Basics of Jewelery, Stuller, Inc. USA.
- Carol Grape, 2001. Handmade Jewelery: Simple Steps to Creating Wearable Art, North Light Books.
- Albert Kail, 2020. Resin Jewelery. USA.
- Ayako Brodek, 2019. Origami Jewelery, Kodansha. USA.
- Erin Perkins Curet, 2019. The Art of Modern Quilling, Quarry Books.
- Brenner Maya, 2012. Beaded Jewelery. Penguin UK.



B.Sc. (Fashion Design): Semester-IV BFD 457: MINOR PROJECT	
Teaching Scheme	Examination Scheme
Tutorials: 2 hours/week	Class Test – 12 Marks
Practical: 4 hours/week	Teachers Assessment – 6 Marks
Credits: 4	Attendance – 12 Marks
	End Semester Exam – 70 marks

Prerequisite: BFD552- Men's Wear, BFD553- Garment Construction, BFD653

Course Objectives:

- 1. To give complete knowledge of how the fashion show is done.
- 2. To give an overview of different methods they have learned in their previous semester.
- **3.** To explain the concept about the fashion range development according to the latest trends.
- 4. To give knowledge about how the designer do their market research and how the styling is done accordingly.

Detailed Syllabus:

Unit I: Topic of the project

- Choose the topic on Market research, new trends and Inspiration.
- Develop the working sketches

Unit II: Development all Board on the topic

- Creating
- Inspiration boards
- Theme Board
- Mood boards
- Color Boards
- Client boards in relation to the end customer and customer identification.
- Swatch boards swatch sizes, fabric information and trims its swatch layouts.

Unit III: Final Rendering and flat sketches

- Final Rendering of the selected 4 design
- Computer aided flat sketches.
- Specification and cost sheet of the design

Unit IV: Patterns and constructions

- Drafting of the design
- Design's Construction

Unit V: Presentation & Viva

- Fashion Show (4 garment)
- Viva



Course Outcomes:

After completing the course, the student shall be able to:

- 1. To remember how fashion show is done.
- 2. To understand about the various steps involved in making the fashion range.
- 3. To apply how we can creatively display our work by showing them on ramp.
- 4. To analyze the importance of doing the fashion show.
- 5. To evaluate the different elements of design features and their appropriate use according to space and material available.
- 6. To create the previous subjects and its importance in the fashion industry.

Suggested Readings

- Color Forecasting, By Tracy Diane and Tom Cassidy
- Apparel Online, Apparel Views, Clothesline, Moda, Vogue, and Simplicity etc. to be consulted regularly

Note: Please note that since this is a project-based subject the students would not be consulting any books but instead would have to conduct surveys and search for websites relating to forecasts, latest trends, fabrics, design as well as silhouettes so that they can prepare them. collection accordingly. They will also visit the marketplace for sourcing.